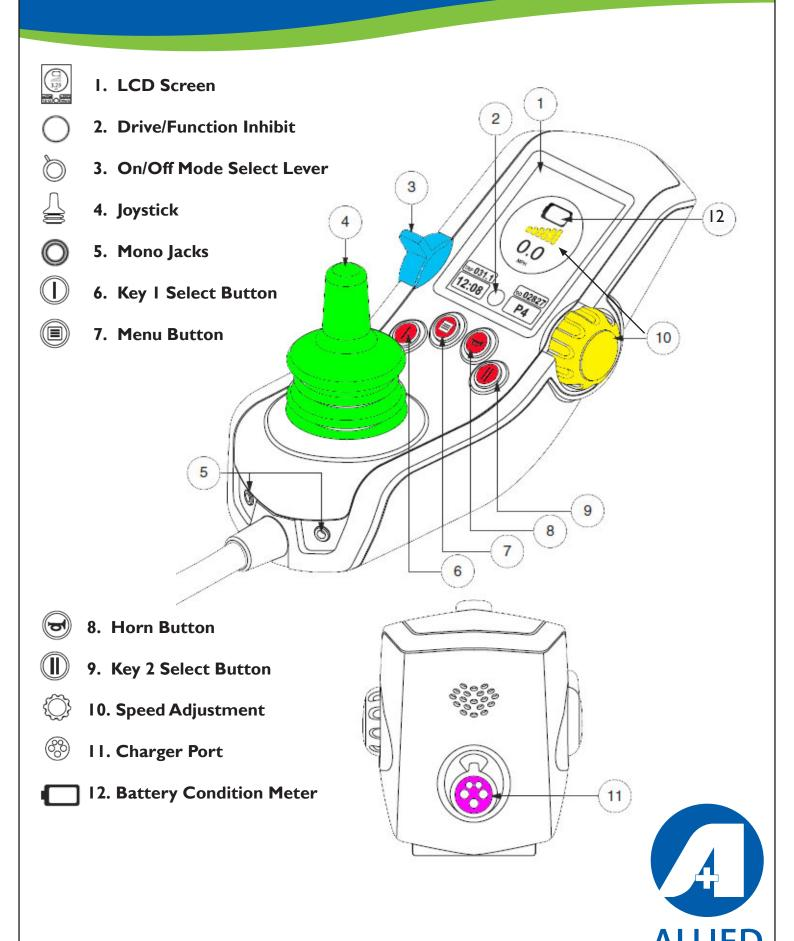
Q-Logic 2 Quick Guide



Q-Logic Quick Guide



Ensure you turn off the chair for transfers.



Freewheel your chair by disengaging both motors.



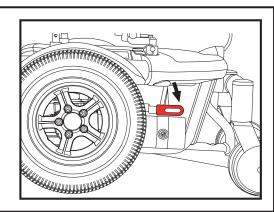
Never disengage your motors when on a slope!



Locked and in drive mode


Place unit on level ground and stand to one side when changing between modes.

Unlocked and in freewheel mode.





Remember to charge your chair every night.



Your charger plugs into the front of your hand control.

