
ICON TM LOW BACK



ICON TALL BACK



ICON™ MID BACK

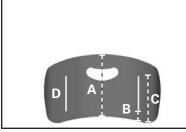


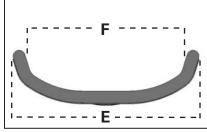
ICON™ DEEP BACK



$ICON^{\mathsf{m}}LOWBACK$



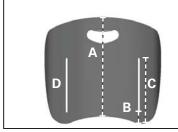


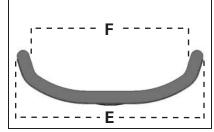


lcon™ Low Back Size (in.)	12	14	15	16	17	18	20	22	24
A. Back Height (in.) ¹	Not Available	7.25	7.7	8.25	8.7	9.1	9.5	Not Available	Not Available
B. Bottom of back to beginning of vertical slot (in.)	Not Available	1.5	1.5	1.5	1.5	1.5	1.5	Not Available	Not Available
C. Bottom of back to top of vertical slot (in.)	Not Available	5.5	5.5	5.5	5.5	6.0	6.0	Not Available	Not Available
D. Range of Icon™ hardware adjustment in vertical slot (in.)	Not Available	0.5	0.5	0.5	0.5	1.0	1.0	Not Available	Not Available
E. Outside width of shell (in.)	Not Available	11.4	12.4	13.4	14.4	15.4	17.4	Not Available	Not Available
F. Inside width of support surface (in.)	Not Available	10.6	11.6	12.6	13.6	14.6	16.6	Not Available	Not Available
Will fit wheelchair widths (in.)	Not Available	13-15	14-16	15-17	16-18	17-19	19-21	Not Available	Not Available

$ICON^{\mathsf{m}}$ MID BACK







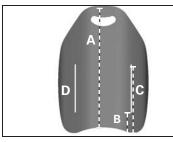
lcon™ Mid Back Size (in.)	12	14	15	16	17	18	20	22	24
A. Back Height (in.) ¹	9.7	11.2	12	12.7	13.5	14.25	15.75	15.75	15.75
B. Bottom of back to beginning of vertical slot (in.)	1.3	1.5	1.5	1.5	1.5	1.5	1.5	1.5	1.5
C. Bottom of back to top of vertical slot (in.)	5.3	6.5	7.0	7.5	8.0	8.5	8.5	8.5	8.5
D. Range of Icon™ hardware adjustment in vertical slot (in.)	0.5	1.5	2.0	2.5	3.0	3.5	3.5	3.5	3.5
E. Outside width of shell (in.)	9.5	11.4	12.4	13.4	14.4	15.4	17.4	19.4	21.4
F. Inside width of support surface (in.)	8.7	10.6	11.6	12.6	13.6	14.6	16.6	18.6	20.6
Will fit wheelchair widths (in.)	12-13	13-15	14-16	15-17	16-18	17-19	19-21	21-23	23-25

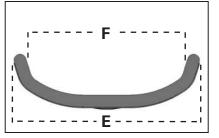
^{1.} Shell only. Complete back system height may vary by 1.5 in. due to the cushion rollover.



$I\;C\;O\;N^{^{\mathsf{m}}}\;\mathsf{TALL}\;\;\mathsf{BAC}\;\mathsf{K}$



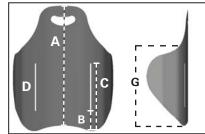


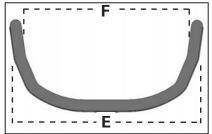


lcon™ Tall Back Size (in.)	12	14	15	16	17	18	20	22	24
A. Back Height (in.) ¹	14.6	17.0	18.2	19.4	20.5	21.75	23.6	Not Available	Not Available
B. Bottom of back to beginning of vertical slot (in.)	2.0	2.5	2.5	3.0	3.0	3.5	3.5	Not Available	Not Available
C. Bottom of back to top of vertica slot (in.)	9.0	9.5	10.5	11.0	11.0	11.5	11.5	Not Available	Not Available
D. Range of Icon™ hardware adjustment in vertical slot (in.)	3.5	3.5	4.5	4.5	4.5	4.5	4.5	Not Available	Not Available
E. Outside width of shell (in.)	9.5	11.4	12.4	13.4	14.4	15.4	17.4	Not Available	Not Available
F. Inside width of support surface (in.)	8.7	10.6	11.6	12.6	13.6	14.6	16.6	Not Available	Not Available
Will fit wheelchair widths (in.)	12-13	13-15	14-16	15-17	16-18	17-19	19-21	Not Available	Not Available

ICON DEEP BACK 2







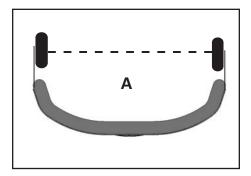
lcon™Deep Back Size (in.)	12	14	15	16	17	18	20	22	24
A. Back Height (in.) ¹	Not Available	17.0	18.2	19.4	20.5	21.75	23.6	Not Available	Not Available
B. Bottom of back to beginning of vertical slot (in.)	Not Available	2.5	2.5	3.0	3.0	3.5	3.5	Not Available	Not Available
C. Bottom of back to top of vertical slot (in.)	Not Available	9.5	10.5	11.0	11.0	11.5	11.5	Not Available	Not Available
D. Range of Icon™ hardware adjustment in vertical slot (in.)	Not Available	3.5	4.5	4.5	4.5	4.5	4.5	Not Available	Not Available
E. Outside width of shell (in.)	Not Available	12.6	14.3	15.3	16.3	17.4	19.6	Not Available	Not Available
F. Inside width of support surface (in.)	Not Available	11.8	13.5	14.5	15.5	16.6	18.8	Not Available	Not Available
G. Height of fixed lateral support (in.)	Not Available	11.6	12.6	13.6	14.3	15.0	16.2	Not Available	Not Available

^{2.} Fits the same wheelchair widths as the $\mathsf{Icon^{\mathsf{TM}}}\,\mathsf{Tall}\,\mathsf{Back}$

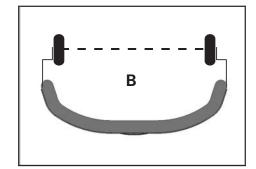
LATERAL SUPPORTS

INSTALLATION OF HEAD AND LATERAL SUPPORTS ON ICON™ BACK SYSTEMS

VARILITE® PAL™ Swing-Away Lateral or Fixed thoracic supports may be installed using the slots provided on the back shell. To install head supports or place lateral supports in alternate locations, the aluminum shell may be drilled without voiding the warranty.



MEASURED
AT THE
WIDEST POINT



Icon™ Mid Back ^{and} Icon™Tall Back (with Laterals)	12	14	15	16	17	18	20	22	24
A. Short & Long brackets Width between pads	7.5 in.	9.4 in.	10.4 in.	11.4 in.	12.4 in.	13.4 in.	15.4 in.	17.4 in.	19.4 in.
B. Offset bracket Width between pads	6.5 in.	8.4 in.	9.4 in.	10.4 in.	11.4 in.	12.4 in.	14.4 in.	16.4 in.	18.4 in.

ICON™ Back Accessories

SUPPLEMENTAL LATERAL SUPPORTS

Provides additional support where desired when placed inside the lcon™ Back shell. Supplemental Lateral Supports help users who lean to one side maintain an upright position.



PSIS BLOCK

(posterior superior iliac spine)

Corrects posterior pelvic tilt by supporting the sacrum at the PSIS level to promote a more neutral pelvis and spinal extension. PSIS Block also supports postures with

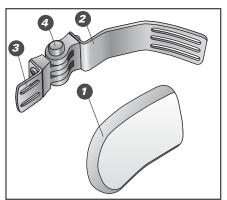
anterior pelvic tilt and excessive lordosis.



LATERAL SUPPORTS

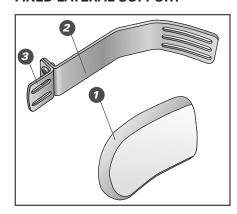
STEP ONE - CHOOSE PAL™ SWING-AWAY OR FIXED LATERAL SUPPORT

PAL™ SWING-AWAY LATERAL SUPPORTS



- 1. Pad
- 2. Shell Bracket
- 3. Pad Bracket
- 4. PAL™ Swing-Away Hinge

FIXED LATERAL SUPPORT



STEPTWO - SELECTTYPE OF BRACKET

PAL™ SWING-AWAY LATERAL SUPPORTS

Note: The PAL™ Swing-Away Hinge is sold separately.

FIXED LATERAL SUPPORTS

Pad Bracket	Short	Long	Short w3/4" (2 cm) Offset	Pad Bra
Horizontal Pad Adjustment:	1 in.	2.25 in.	1 in.	Horizonta Adjustm
Fits Icon™ Bad	ck System	Size:	Part Number	Fits Icon [⊤] Syster
12 in.	89050	89150	89250	12 in.
14 - 15 in.	89010	89110	89210	14 - 15 in.
16 - 17 in.	89020	89120	89220	16 - 17 in.
18 in.	89030	89130	89230	18 in.
20 - 24 in.	89040	89140	89240	20 - 24 in.

Pad Bracket	Long
Horizontal Pad Adjustment:	2.25 in.
Fits Icon™ Back System Size	Part Number
12 in.	89050
14 - 15 in.	89010
16 - 17 in.	89020
18 in.	89030
20 - 24 in.	89040

STEPTHREE - SELECTTYPE AND SIZE OF PAD

CURVED PADS

Dimensions W x L	Part Number
3 in. x 4 in.	04317
4 in. x 5 in.	04319
5 in. x 6 in.	04321

LINEAR PADS

Dimensions W x L	Part Number
3 in. x 4 in.	04307
4 in. x 5 in.	04309
5 in. x 6 in.	04311

SEAT DEPTH ADJUSTMENT

Seat depth adjustment varies according to the clinical application and the recline angle of the back. In most cases, IconTM Back hardware allows seat depth to be adjusted so that the back does not take up seat depth in front of the canes. IconTM Back hardware also may be installed anterior of the canes in situations where seat depth is desired for growth.

Basic Installation



CONFIGURATION

Cane Bracket: Posterior Slide Bracket: Anterior

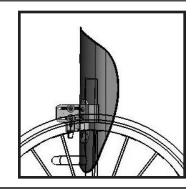
Trunk Support Surface Range:

2.4 in. posterior of the canes to 0.9 in. posterior of the canes

Measured from front of canes to center of the shell.

Cushion thickness ranges from 1.25 in. to 2.75 in.

depending on cushion inflation.



Extra Depth Installation



CONFIGURATION

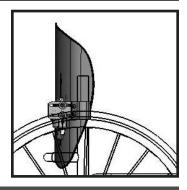
Cane Bracket: Posterior **Slide Bracket:** Posterior

Trunk Support Surface Range:

3.9 in. posterior of the canes to 2.4 in. posterior of the canes

Measured from front of canes to center of the shell.

Cushion thickness ranges from 1.25 in. to 2.75 in. depending on cushion inflation.



Growth Installation



CONFIGURATION

Cane Bracket: Anterior Slide Bracket: Posterior

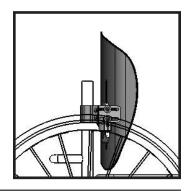
Trunk Support Surface Range:

0.3 in. anterior of the canes to 1.8 in. anterior of the canes

antenor of the caries

Measured from front of canes to center of the shell.

Cushion thickness ranges from 1.25 in. to 2.75 in. depending on cushion inflation.



Extra Growth Installation



CONFIGURATION

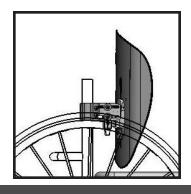
Cane Bracket: Anterior Slide Bracket: Anterior

Trunk Support Surface Range:

1.8 in. anterior of the canes to 3.3 in. anterior of the canes


Measured from front of canes to center of the shell.

Cushion thickness ranges from 1.25 in. to 2.75 in. depending on cushion inflation.

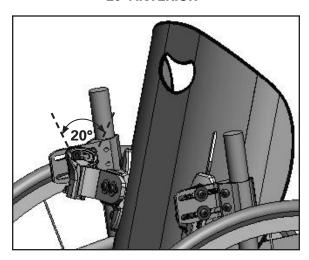


RECLINE ADJUSTMENT

BACK ANGLE OF RECLINE 20° POSTERIOR



BACK ANGLE OF RECLINE 20° ANTERIOR



INSTALLING ICON™ BACK HARDWARE ON WHEELCHAIR CANES

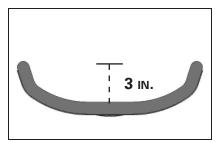
Icon™ Back hardware is sized to fit 1 in. diameter wheelchair canes. Shims are provided for wheelchair canes less than 1 in. diameter. Use the chart below to properly choose the appropriate sized shim to fit your cane diameter.

FITTING CANE BRACKET SHIMS

Cane Size	Shim Size	Included with Hardware?
7/8 in.	1/8 in.	Yes
3/4 in.	1/4 in.	Yes

CONTOUR DEPTH

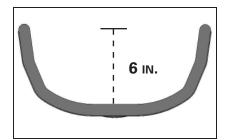
Icon™ Low, Mid, and Tall Backs Size: 18 in.



Contour depth is calculated with a fully inflated cushion.

Actual depth may vary by up to 1.5 in. as cushion inflation is adjusted.

Icon™ Deep Back Size: 18 in.



ICON™ BACK SYSTEM WEIGHT (INCLUDES ALL HARDWARE)

Icon™ Low Back	Icon™ Mid Back	Icon™ Tall Back	Icon™ Deep Back
Size: 18 in.	Size: 18 in.	Size: 18 in.	Size: 18 in.
3.4 lbs	4.3 lbs	5.5 lbs	6.4 lbs

SAFETY

Crash-Tested

VARILITE® product development supports industry safety initiatives. The Icon™ Back Systems have been dynamically tested for safe use in motor vehicles by an independent transportation center. Icon™ Tall Back and Icon™ Deep Back have been tested and meet the requirements of ANSI WC20/Vol 4 and conform with ISO 16840-4 for the safe use of seating devices for use in motor vehicles when used with a wheelchair base that complies with the performance requirements of ANSI WC 19 or ISO 7176-19.

For more information about the safe use of wheelchairs in a motor vehicle, please visit www.varilite.com to download the RideSafe Brochure.

GENERAL WARNING

(Placed on all Icon™ Back Systems)



For safe use and to reduce the risk of serious injury, refer to the User Manual provided with this system and at www.varilite.com.

Maximum user weight for systems less than 22 in. (55 cm) wide is 300 lbs (136

Maximum user weight for systems 22 in. (55 cm) or greater is 400 lbs (181 kg).

PN. 32-857

TRANSIT WARNING LABEL

(Placed on all Icon™ Low Backs and Icon™ Mid Backs)



This seating system does not meet the requirements of ANSI WC20/Vol 4 or conform to ISO 16840-4 for the safe use of seating devices for use in motor vehicles.

To avoid serious injury or death, do not use this seating system in a motor vehicle.

For additional information regarding the use of seating systems in motor vehicles, refer to Safe Use in a Motor Vehicle provided with this system and at www.

PN 32.859

TRANSIT WARNING LABEL

(Placed on all Icon™ Tall Backs and Icon™ Deep Backs)



This seating system has been dynamically tested and meets requirements of ANSI WC20/Vol 4 and conforms to ISO 16840-4 for the safe use of seating devices for use in motor vehicles when used with a wheelchair base that complies with performance requirements of ANSI WC19 or ISO 7176-19.

surrogate wheelchair base and Hybrid III Midsize Male ATD were used in the frontal impact test.

Any postural support devices and belts that have not been successfully tested in accordance with ANSI/RESNA WC18 or WC19 should not be relied upon as an occupant restraint in a vehic

Failure to use the appropriate equipment for restraint in a vehicle can result in serious injury or

For additional information regarding the use of seating systems in motor vehicles, refer to Safe
Use in a Motor Vehicle provided with this system and at www.varilite.com.

Note: Because the height of Icon™ Low Back and Icon™ Mid Back do not offer proper head support for safe use in a motor vehicle, these models have not been dynamically tested.

Resistance to Flammability

Flammability testing has been performed on Icon™ Back System cushions and covers by an independent laboratory according to the requirements of ISO 7176-16 standard for resistance to ignition of wheelchair upholstered parts. The ISO standard specifies requirements and test methods to assess the resistance of the cover and cushion to ignition by cigarette and match. Icon™ Back System cushions and covers meet ISO 7176-16 standard.

Maximum User Weight

Maximum user weight for Icon™ Back Systems less than 22 inches wide is 300 lbs.

Maximum user weight for Icon™ Back Systems equal to or greater than 22 inches wide is 400 lbs.



4000 1st Avenue South Seattle, WA 98134 Phone: (800) 827-4548 Fax: (206) 343-5795 www.varilite.com

Authorized EU Representative: Cascade Designs, Limited Dwyer Road, Midleton, Co. Cork Republic of Ireland

© 2010 Cascade Designs, Inc.



