

Harness Range



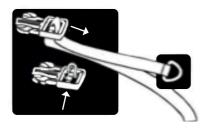
FITTING THE HARNESS

Please note that when fitting the harness strap to the Camlock, you must follow the following safety measures:

- Ensure male buckle is positioned with the centre bar flat side up (triangular point facing downwards) A and the longest edge of the buckle to the top **B**.
- Thread strap through the rear slot (furthest away from the buckle)
- Push strap down through front slot (closest to the buckle)
- Thread strap through camlock and close to secure
- Use the D ring to adjust the position of the strap









Pack should contain the following

(Screws below are scaled 1:1 so can be used as size reference)

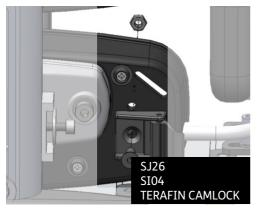
ags	Used In
SJ117 (4OFF)	Leckey Everday Activity Seat
SJ26 [4OFF]	Leckey Squiggles Seat Leckey Mygo Seat Leckey KIT
SJ24 (2OFF)	Leckey Squiggles Seat Leckey Mygo Seat
SJ25 (2OFF)	Leckey Squiggles Seat
S104 (4OFF)	Leckey Squiggles Seat Leckey Mygo Seat Leckey KIT Leckey Everday Activity Seat

LECKEY Kit

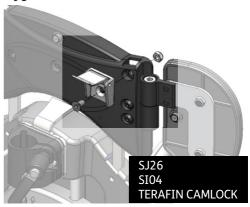
KIT upper



KIT Lower

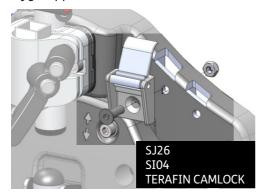


Mygo shoulder ext



LECKEY Mygo Seat

Mygo Upper

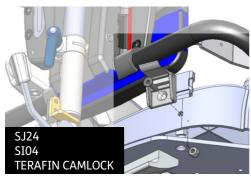


LECKEY Squiggles Seat

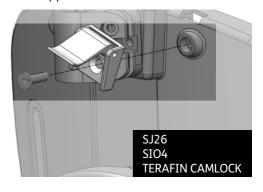
SQSE shoulder ext



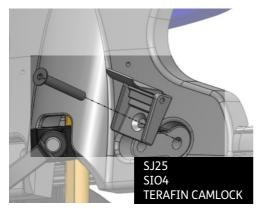
Mygo Lower



SQSE upper



SQSE lower



EDS 2&3 lower



LECKEY Everyday Activity Seat

EDS 3 upper



EDS 1 upper



EDS 2 upper



EDS 1 lower

